
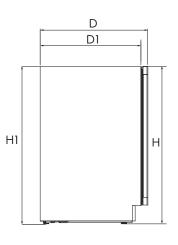
## **Dimension Guide**

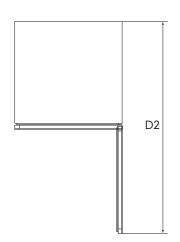
Wine cabinet

## Model:

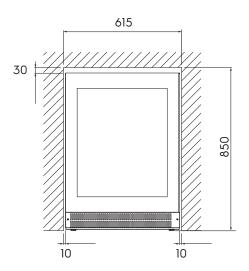
EWS820SCB-X

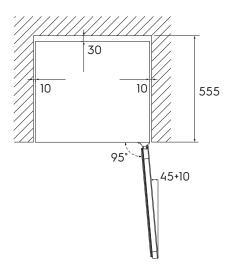






When positioned in a corner area, spacing of at 45+10mm on the hinge side will allow the doors to open enough to enable the removal of bins and shelves.





Wine cellar	Door width (W)	Total depth (D)	Maximum height (H)	Cabinet width (W1)	Cabinet Height (H1)	Cabinet depth (D1)	Depth door open (D2)
EWS820SCB-X	589	564	821-871	595	820-870	525	1130

Please note! Dimensions to be used as a guide only. All customers MUST refer to the user manual supplied with the product for detailed installation instructions.

© 2025 Electrolux S.E.A PTE. LTD. ELX\_DIM\_EWS820SCB-X\_Jan25

